






#### Mission Statement

"Heritage Gates is committed to providing its customers with superior products that will enhance the value, safety and security to their property whilst adding eminent value!"





T/G&V – tongue, groove and vee – only nature does it better.





### THE HERITAGE SELECTION

### WELCOME TO HERITAGE GATES MODERN & TRADITIONAL TIMBER GATES COLLECTION

Welcome to our catalogue featuring our Heritage, Country & Classic Selection of solid timber gates and fences!

We are very proud to present these superior hand-crafted gates for your appreciation. Our designs and manufacturing methods are proven over many years.

You now have a choice of three exciting ranges. This catalogue presents the Heritage Selection with 34 different designs – our premium range (Pg 1-13) – and the Country Selection with five designs which are especially suited for farms and lifestyle blocks (Pg 14-15). The Classic Selection of 10 designs, aims to provide style and quality at a moderate price (Pg16 & 18).

A gate, from any of these ranges, will enhance the street appeal of your home, preserve your privacy and protect your assets. It is the most gracious way to keep pets and children in and roaming animals out and it will add capital value to your property.

All our gates are manufactured from No.1 clear Radiata Pine or premium clears 1 Cedar or Kwila and they come with a five year guarantee (conditions apply, see page 18). Our designs are available to suit pedestrian gates, double driveway gates, super single and sliding gates. You can also have a gate made to any size you require, to your own individual design (see page 13) or with a contoured lower &/or upper edge to accommodate a sloping driveway or fenceline.

All gates can be supplied with finished coatings - Pine Primed or 4 coat spray paint finish, Cedar Stained, or 5 coat spray paint finish for dark colours (refer pg 19 for details) or supplied natural for you to finish. Automation is available for the Heritage & Country selections (see Heritage Gates Automation catalogue). Gates can be freighted to you anywhere in the country for standard rates.

Graham, James & David Cox

#### THE HERITAGE SELECTION FEATURES

- Heavy duty ex 100 x 75mm (90 x 70mm finished size) frame. Dressed & sanded
- Kiln dried No 1 clears (Knot Free) Radiata pine, H3.2 Treated
- Also available in premium clears 1, Western Red Cedar or Kwila
- Very strong mortise and tenon joints (see drawing on the left)
- Waterproof adhesive
- Tongue/groove and vee (T/G&V) ex 100x25mm (90 x 19mm finished size).

The elegant Albury design from the turn of the century compliments the villa or the colonial style home perfectly. Here shown with acorn post caps and ex 150 x150mm laminated posts. The heavy duty 28mm dowels add strength and durability to this design.





The Bexley is similar to the Albury, but is lighter and simpler because it doesn't have the arch at the bottom. This gate is hung on ex  $300 \times 300$ mm feature posts using black hardware. The posts are topped by Replica Plain Caps.



The stately character of the Parkbury made it the natural choice for the entrance to this park.

The openness of gate design invites the visitor into the park and the picket fences screen the view enticingly. Made with 28mm dowels and the top rail has a dramatic 300mm rise!



The Chelsea evokes the elegance of the dowel gates in a simplified form. The straight rails make it a very price competitive gate. This gate has black hardware and is hung from ex 200x 200mm laminated posts with Replica Plain caps.



The Oxley always impresses with its craftsmanship and attention to detail. This pair is fittingly framed by a pair of ex  $300 \times 300$ mm feature posts with the letterbox built into the right-hand post. Hung using understated white hardware.

### Bexley



### Parkbury



### Chelsea



### Oxley

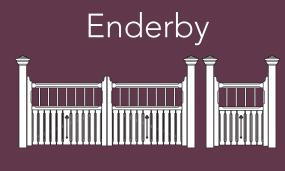




# Denbigh THE HERITAGE SELECTION



The Denbigh is a timeless design for homes of any period – heritage to modern. It is particularly suited for modern homes when constructed from cedar and lightly stained.





Clean, simple lines and pleasing fretwork detailing make the Enderby a great design choice for a property with an understated elegance, whether classic or modern. Light and open at the top but with a semi-closed lower half it will efficiently constrain medium sized pets.





The Fernley's arch and "keystone" features uniquely complement any entranceway. Shown here with laminated posts, ball post tops and matching fence panels creating an instant statement to this property.

# Queensleigh





The Queensleigh is a design that will complement any era or style of home, with its hit and miss palings and springing arches, giving it an appealing finish. Constructed in Cedar and finished with 5 coat spray paint finish for dark colours.





The curved top rail gives the Guernsey its distinctive look. Featured here with laminated posts, classic plain post tops and black hardware.



This Halsey has also been upgraded to T/G&V. Both the Guernsey and the Halsey would normally be supplied with ex 100x25mm palings with a 10mm gap. This gate has been stained a light honey colour.



Designed for those with a low fence. Shown here finished with our 4 coat spray finish in white complimenting it's surrounding environment



The ever popular, crisp and neat Picket gate and matching fence panels will enhance any property. The Heritage Picket gate shows a sweeping curve from gatepost to gatepost with shaped top rails. Laminated ex 150x150mm posts and Replica Plain Caps.

### Guernsey



# Halsey



### Berkley



### Heritage Picket





# Sunbury



### Westbury



# Elmsley



### Heartley



### Whitby





#### THE HERITAGE SELECTION



The Sunbury is a very solid design with ex  $100 \times 25 \text{ T/G\&V}$  at the bottom and  $40 \times 40 \text{mm}$  vertical battens at the top. The double driveway gate above is hung on concrete pillars with matching T/G&V fence panels.



The clean simple lines of the Westbury give it a very impressive finish for the modern or traditional home. Shown here as a single sliding gate between stone pillars.



The Elmsley is set to enhance the look of any property with it's lattice infill top and TG&V bottom panels. Shown here between concrete pillars, adding a bold statement to this entrance.



The Heartley's clean classical lines can add both presence and character to both classical or contemporary buildings and grounds. Seen here with the classic Acorn post caps as the perfect finishing element.



The Whitby presents a contemporary and classy appeal. The bottom panels are T/G&V and the top rail is supported by  $40 \times 40 \text{mm}$  vertical battens.



The Coventry continues the tradition of solidity married to elegance. The bottom panels are T/G&V and the sweeping 300mm rise in the top rail is supported by 28mm dowels.



The Courtney's top rail gives an inviting atmosphere to any entranceway. T/G&V with 28mm dowels makes it a very substantial gate. Hung here on laminated posts with Contemporary Ball caps and Heritage Letterboxes either side.



These Dempsey gates, leading into a private school, were chosen for solidity, security and elegance. They have been fitted with special hinges which allow them to be opened a full 180° against the wall. T/G&V at the bottom and ex 100x25mm palings with a 20mm gap at the top.



The Dundee presents a contemporary and classy appeal. The bottom panels are T/G&V and the top rail is supported by  $ex100 \times 25$  pailings with a 20mm gap.

# Coventry



### Courtney



### Dempsey



### Dundee





# Thorley



### THE HERITAGE SELECTION



The Thorley is a solid, chunky gate, with T/G&V in the bottom panel and 60mm turned spindles in the top. Shown here with galvanised hardware and a black ringlatch. Note that the gate in this photo has non-standard style horns.

# Burnley





The Burnley incorporates both classical and contemporary lines to give presence to any driveway entrance.

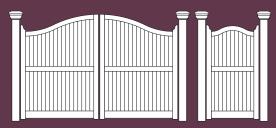
# Bentley






The Bentley gates here compliment the simplicity of the conjoining concrete fence by creating a drawing appeal to the property with its curved top rails, yet still creating privacy with flair.

### Banbury







# Willoughby





The Willoughby design lends itself to both tall or low fence heights. Shown above in Cedar with a light stain creates a statement to this property, while the gates on the right give privacy, and are finished with our standard four coat spray paint finish in white.





The Manley gate is a universal favourite. It has T/G&V panels and an arch on both sides. Shown here in Cedar, set up on  $300 \times 300$  feature posts, with Automatic openers.



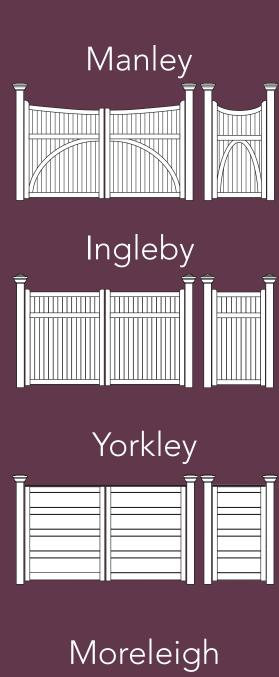
T/G&V is standard with the Ingleby gate, creating privacy with flair. The gates shown here have been mounted between concrete pillars.

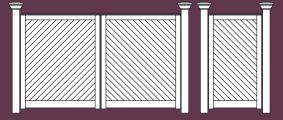


The diagonal T/G&V of the Moreleigh design is enhanced by its rectangular frame. Shown above as a single sliding gate in Cedar and on the left as a pedestrian gate.



The simple lines of the Kingsbury will suit any style of property while adding elegance and privacy. Shown here as the complete package, adding instant flair to this bungalow.






# Kingsbury






### Newbury



# Stockleigh

(Ex100x25 T/G&V)

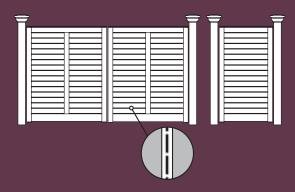


# Staveley

(Ex150x25 T/G&V)



# Ormesby





#### THE HERITAGE SELECTION



The ultra-simple lines of the Newbury gate are particularly suited to the Urban environment. The Cedar Newbury (above) creates perfect contrast with its heavily white surroundings.



The ultra-clean lines of the Stockleigh (above) & the Staveley (below) are enhanced by the horizontal T/G&V palings. Very similar in design with the difference in the T/G&V paling size. The Stockleigh design shown above in richly stained Cedar between brick schist pillars creates an instant statement to this entrance. The Staveley design below in white, gives a great contrast with its surround black pillars and fence.



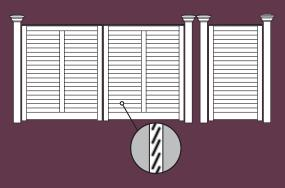


The horizontal lines of the Ormesby design is enhanced by a 10mm gap between each paling. Shown here as a sliding driveway gate, with a contoured lower edge and pedestrian access gate.



The freshness of the Woodbury (louvre design) shown here, is enhanced by the richly stained Cedar and natural stone pillars. This design lends itself to any style of home or apartment. Note the unequal pair of gates, for easy pedestrian access.

### Woodbury




### HERITAGE FENCE PANELS




This Denbigh pedestrian gate is graced by it's matching fence panels either side. Note the pyramid caps on the gate posts with the fence posts cut to a square pyramid.



These Fernley gates and matching fence panels add charm to the whole frontage of this property. The ball caps create a statement to the entranceway, also note the round tops to the posts on the fence panels.

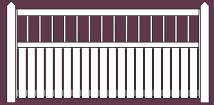




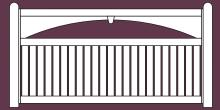
Denbigh



Enderby



Fernley









These black spray painted cedar Queensleigh sliding gate and fence panels look stunning with contrasting cream posts.

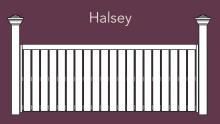


These Sunbury gates and matching Heartley fence panels add to the grandeur of this stately Bungalow.

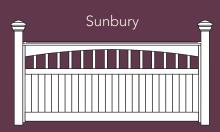


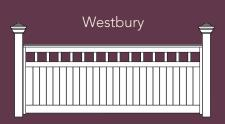
This Dundee pedestrian gate is enhanced by the straight top rail of its matching fence panel, creating a lovely private backyard.

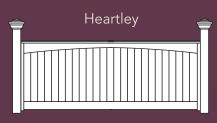











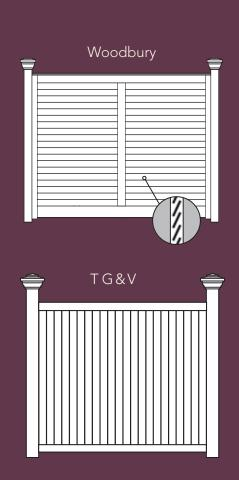








These T/G&V fence panels shown here are supported by ex150 x150mm laminated post and topped off with contemporary plain caps. This is enhanced by our standard 4 coat spray paint finish in white.



### HERITAGE CUSTOM DESIGNS







Heritage Gates offer a full custom design and build service, with gates being built to your design or ours.

Talk with one of our team today to discuss your requirements.





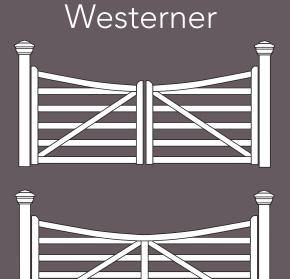


### THE COUNTRY SELECTION



### **COUNTRY SELECTION FEATURES**

- Heavy duty ex100x75mm (90x70mm finished size) frame. Dressed & sanded.
- Kiln dried No 1 clears (Knot Free) Radiata pine, H3.2 Treated
- Also available in premium clears 1, Western Red Cedar or Kwila
- Very strong mortise and tenon joints
- Waterproof adhesive





The Westerner shown here, graced by it's curved top rails gives a warm drawing effect to any property.



GATES & FENCES



The Prairie is the premier gate in the Country Selection with all rails, stiles and verticals stop-chamfered. Shown here with matching fence panels, this design blends well in a rural or urban setting.

#### THE COUNTRY SELECTION

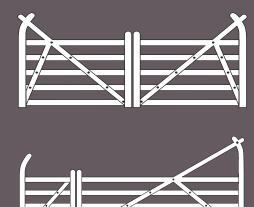


The Rancher is shown (above) as an unequal pair, but works just as well as a double driveway equal pair (below). Distinctive and strong, it is a great country gate where looks are as important as functionality.




The style is traditional, the manufacturing even more so. With precise joinery and strong mortise and tenon joints, this gate was designed for stability and will endure for many years.

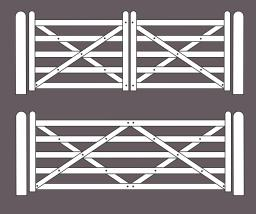
### Rancher



Pioneer



Settler





### THE CLASSIC SELECTION



#### CLASSIC SELECTION FEATURES

- Strong ex100 x 50mm (90 x 45mm finished size) frame
- Kiln dried No 1 clears (Knot Free) Radiata Pine, H3.2 Treated
- Also available in premium clears 1, Western Red Cedar or Kwila
- Very strong mortise and tenon joints
- Waterproof adhesive
- Tounge/groove and vee





The Boston is one of our most versatile designs, suited to both modern and heritage homes. The gate shown here on laminated posts and Replica Pyramid caps. 25mm Dowels, ex100  $\times$  25mm palings, ex 150  $\times$  25mm fretwork shown here with a full spray paint finish.





The Lincoln displays a strong traditional character and is sought after for traditional homes. Shown here in full paint finish on ex 150x150mm laminated posts with Replica Plain Caps. Note the black hardware.

### Classic Picket







The traditional picket gate has been a firm favorite with generations of home owners. Keeps even very small pets inside. Shown with Replica Pyramid Caps and matching fence panels.



Privacy and security are ensured by a 1.8m tall solid timber gate.



The McKenzie is shown here hung on round topped posts. You can choose between square, round or pyramid topped posts. Note that the bottom of the gate is contoured to follow the slope of the driveway and has non standard 5mm gap between palings. The Cedar pedestrian gate on the right is shown with T/G&V.



The Canterbury shown above features black hardware and adds an effective touch to this entrance with its brick pillars either side.



The Milford adds privacy with flair. Shown here with driveway and pedestrian gate, laminated posts and the Contemporary Pyramid caps.

### Cromwell



### McKenzie



# Canterbury



### Milford





### Tasman





The Tasman pictured here, gives privacy yet style with TG&V infill in the bottom section and 40 x19mm verticals in the upper section.







The Haast shown here gives a solid, substantial look with handy pedestrian gate built in for convenience.

### Wanaka





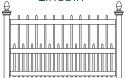
The Wanaka shown here gives a solid, substantial look with turned spindles on the top. Finished with black hardware it's the perfect entrance to any property.

### CLASSIC SELECTION FENCE PANELS


Boston



Lincoln



**Picket** 

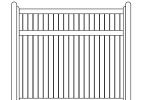


Classic Selection fence panels are available in all designs. They have ex100x25mm TG & V Palings as standard, except the Boston. The Canterbury & Milford fence panel can be teamed with most gate designs for security & elegance.

Cromwell & Mckenzie



Cantebury & Milford



Haast & Tasman



Wanaka



#### ADDITIONAL INFORMATION

Heritage Gates & Fences is dedicated to providing their customers with superior handcrafted timber products that will enhance the value of their property. Heritage Gates ensures that the best materials possible are used in the manufacture of their gates, with each piece of timber being carefully hand selected. Timber is a natural product, and this means that there is not one piece of timber ever the same.

#### **DIMENSIONAL CHANGE**

Timber is hydroscopic (absorbs moisture from the atmosphere) and will take up and release moisture until it reaches an equilibrium moisture content with it's surrounding environment. During this ongoing process the timber will expand and contract, thus some dimensional change will occur. This will be minimised by the application of a quality paint system.

#### **RESIN & TANNIN BLEED**

These are two naturally occurring characteristics of timber; they will not affect the durability or performance of your product. However the application of a suitable sealer or primer will help to block these.

#### **STORAGE**

All gates & fence panels should be stored in an upright position and protected from the weather before full protective coatings are applied and installed.

#### PROTECTIVE COATINGS

All products must have protective coatings applied before being exposed to the weather. We recommend that you paint your gates with a 4 or 5 coat system using colours above 60% light reflectance value (LRV), and carefully follow the coating manufacturers application instructions. For data sheets on 'Heritage Gates Paint System', call 0800 428 379.

#### PRIMED ONLY

If products are supplied in their 'primed' state it is imperative that full protective coatings are applied before being exposed to the weather.

#### INSTALLATION

It is recommended that installation is undertaken by an authorised installer, or in accordance with Heritage Gates simple step by step installation guide. It is important that adequate size posts and hardware are used. If unsure, or for your nearest agent/installer call 0800 428 379.

#### **AUTOMATIC OPENERS**

If you are installing automatic gate openers, please consult Heritage Gates on the suitability of hardware and automatic actuator before installation.

#### MAINTENANCE & CARE

To help you get the best from your gates & fences, it is important that regular maintenance is undertaken. Airborne contaminants including salt deposits, which settle on your products, can attack the surface and cause premature breakdown. Heritage Gates recommends that at a minimum, on an annual basis the surfaces are cleaned down with a washing agent, or as per coating manufacturers specifications.

#### **DISCLAIMER**

Although every effort has been made to ensure the information in this brochure is accurate, no responsibility is accepted for any errors or omissions in this brochure, nor for any specifications or work based on this information.

### Guarantee of Quality

We guarantee that all our products are manufactured from quality materials and with quality workmanship, and that they are free from defects which would render them unsuitable for the purpose for which they were manufactured.

Heritage Gates and Fences provide a five year guarantee from the date of manufacture, provided protective coatings with a minimum light reflectance value of 60% are applied prior to the product being exposed to the weather. The guarantee expressly excludes defects that have arisen as a result of vandalism, fair wear and tear and climatic conditions.

If a gate is to be automated, the hardware must be approved by Heritage Gates in advance. This guarantee does not cover damage done to the gate by inadequate or inappropriate hardware.

This guarantee applies to the manufactured product alone and does not cover any consequential loss such as repainting or rehanging. The maximum claim allowable would therefore be freight free replacement with product identical to that which was originally dispatched from our establishment.

### LAMINATED POSTS & FEATURE POSTS





ex 125 x 125



ex 200 x 200



Why is a LAMINATED POST better than a solid timber post?

- H5 CCA POSTS ARE TREATED PRIOR TO MANUFACTURING This gives better treatment penetration as the timber dimensions are smaller
- STRONGER THAN SOLID TIMBER Laminating gives added strength, consistent every time.
- **STABLE** Laminated posts do not warp or twist.

Feature Posts ex 300 x 300 ex 400 x 400



### Replica Caps

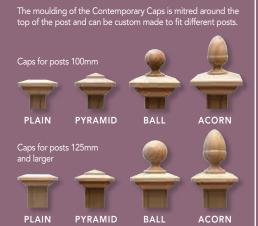
The moulding of the Replica Caps is mitred around the top of the post and can be custom made to fit different size posts.





BALL





Contemporary Caps

# Classic Tops

Classic Tops are fixed on top of 100 x 100mm or 100 x 75mm posts.







**PYRAMID** 

PLAIN

& specifications

Available galvanised or powder coated in black or white. For our full range of hardware send for our catalogue now.





DISTRIBUTORS STAMP